EZR0112QFN4 ZBD Schottky Detector

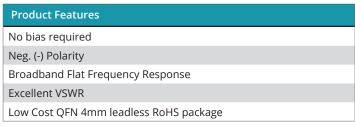
EclipseMDI

EZR0112

0.1-12.0 GHz Power Monitor, High Sensitivity



Technical Characteristics



Max. Ratings	
Storage Temperature:	-65° to +100°C
Operating Temperature:	-54° to +100°C
Maximum input power:	+27dBm peak, +20dBm CW
Specifications	@ +25° & -20 dBm Input Power

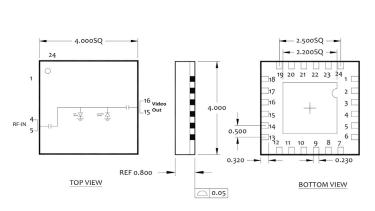
Electrical Specifications

Parameters	Freq. (GHz)	Min.	Typical	Max.	Units
Voltage Sensitivity	0.5 to 2.0	1600	1800		mV/mW open circuit
Voltage Sensitivity Stability over Temperature	0.5 to 2.0	2.5	3	3.5	dB
VSWR	0.5 to 2.0			3.5:1	
Flatness	0.5 to 2.0		0.8	1	dB
Polarity			Pos (+)		eV
Video Capacitance		10	20		pF (Note 3)
Dynamic Range					
Tss			-50		dBm

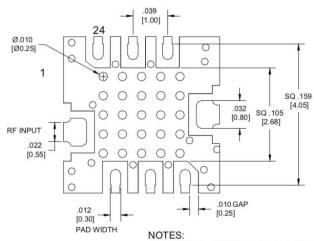
NOTES:

- 1. Tss is measured with a 2MHz bandwidth and a 3dB NF video amplifier.
- 2. Pins 4&5 RF Input, Pins 15&16 Video Output
- 3. Typical values are measured at +25°C and are not guaranteed.
- 4. An external bypass (100pf) capacitor is required for operation to minimize RF feedthru.
- 5. Negative output polarity is standard, Add "P" to the end of the model number for Positive, Ex: EZR0112PQFN4

PACKAGE PINOUT



RECOMMENDED PCB LAYOUT

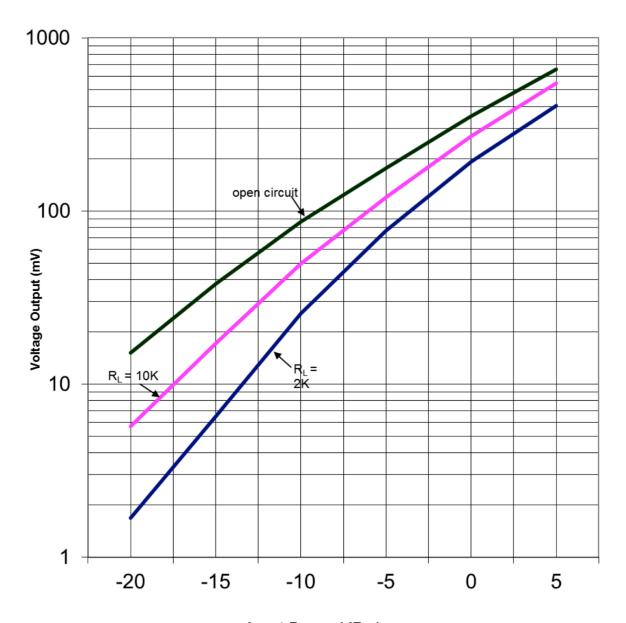


- 1. MATERIAL: ROGERS 4350, 10 MIL THICK 2, DIMENSIONS ARE IN INCHES[MM]



Data Plots

EZR series **Transfer Curve**



Input Power (dBm)

